AIPULNION[®]

AC/DC Converter FA3-300SXXY2N3(-T)(-TS)



Typical Features

- Wide input voltage range: 90-528VAC/100-745VDC
- No load power consumption $\leq 0.4W$
- Transfer Efficiency (TYP. 75%)
- Switching Frequency: 65KHz
- Protections: short circuit, over current
- Isolation voltage: 3600Vac
- Safety Class: Class II
- Meet IEC62368/UL62368/EN62368 test standard

Application Field

FA3-220SXXY2N3(-T)(-TS) Series----- a compact size, high efficient, power module offered by Aipu. It features universal input voltage range, AC and DC dual-use, low ripple, low temperature rise, low power consumption, high efficiency, high reliability, safer isolation, good EMC performance. EMC and safey standard could meet international EN55032, IEC/EN61000 standard, This series have important application for power, industry, instrument and civil field.

Typical Product List

	Part No.	Output Specifications			Max.	Ripple& Noise	Efficiency@
Certific ate		Power	Voltage1	Current1	Capacitive Load	20MHz (Max)	Full Load, 220Vac (Typical)
		(W)	Vo1(V)	lo1(m A)	u F	mVp-p	%
	FA3-300S05Y2N3	3	5	600	5000	180 (external electrolytic capacito r needed)	70
/	FA3-300S12Y2N3	3	12	250	600	120	72
	FA3-300S15Y2N3	3	15	200	600	120	73
	FA3-300S24Y2N3	3	24	125	300	150	75

Note 1: The typical value of output efficiency is based on module is full loaded and burned-in after half an hour.

Note 2:"*" are models being developing.

Note 3: The fluctuation range of full load efficiency(%, TYP) in table is $\pm 2\%$, full load efficiency= output power/module's input power. Note 4: Ripple & Noise is tested by twisted pair method, for details please see(Ripple& Noise Test) at back. output capacitor per external circuit Photo 1 is needed.

Note 5: -T is chassis mounting, -TS is din-rail mounting, din-rail width 35mm.

Input Specifications								
ltem	Operating Condition	Min	Тур.	Мах	Unit			
Input Voltage Denge	AC input	90	300	528	VAC			
Input Voltage Range	DC input	100	424	745	VDC			
Input Frequency range	-	47	50	63	Hz			
Input Current	115VAC	/	/	0.08	A			

 Guangzhou Aipu Electron Technology Co., Ltd
 Add: Building 4, HEDY Park, No.63, Punan Road, Huangpu Dist, Guangzhou, CN.

 Email: market@aipu-elec.com
 Tel: 86-20-84206763
 Fax: 86-20-84206762
 HOTLINE: 400-811-8032
 Website: http://aipulnion-power.com/

 Guangzhou Aipu Electron Technology Co., Ltd reserves the copyright and right of final interpretation.
 Revision: A/4
 Date: 2022-12-07
 Page 1 of 6



AC/DC Converter FA3-300SXXY2N3(-T)(-TS)

CE RoHS

		220VAC	/	/	0.04		
Surge Current		115VAC	/	/	10		
		220VAC	/	/	20		
Leaka	age Current	-	0.5mA TYP/230VAC/50Hz				
External Fuse Recommended Hot Plug Remote Control Terminal		- 1A/250VAC slow fusing					
		-	unavailable unavailable				
		-					
Output Sp	ecifications						
	ltem	Operating Condition	Min	Тур.	Max	Unit	
Voltag	je Accuracy	Full input voltage range, any load	-	±2.0	±3.0	%	
Line	Regulation	Nominal load	<u>-</u>	-	±0.5	%	
	Regulation	Nominal input voltage, 20%~100% load	-	- ±0.5		%	
		Input 115VAC	-				
No Load	Consumption	Input 300VAC	-	-	0.4	W	
Minir	num Load	Single Output	e Output 0		-	%	
Start up Delay Time		Nominal input voltage (full load)	- 1000 -		-	mS	
Power-off Holding Time		Input 115VAC (full load)	-	200	-	mS	
		Input 300VAC (full load)	-	100	-		
Dynamic	Overshoot range	25%~50%~25%	-5.0	-	+5.0	%	
Response	Recovery time	50%~75%~50%	-	-	+5.0	mS	
Outpu	t Overshoot		≤10%Vo			%	
Short cire	cuit Protection	Full input voltage range	Continuous, self-recovery			Hiccup	
Tempe	erature Drift	-	-	±0.03%	-	%/° C	
Over Cur	rent Protection	Input 300VAC	≥130% lo self-recovery			Hiccup	
General Sp	pecifications						
Item Switching Frequency Operating Temperature Storage Temperature		Operating Condition	Min	Тур.	Max	Unit	
		-	-	65	-	KHz	
		-	-40	-	+75	°C	
		-	-40 - +85		°C		
Soldering Temperature		Wave soldering		260± 4℃, time	95-10S		
		Manual soldering	360±8℃, time 4-7S				
Relativ	ve Humidity	-	10	-	90	%RH	

 Guangzhou Aipu Electron Technology Co., Ltd
 Add: Building 4, HEDY Park, No.63, Punan Road, Huangpu Dist, Guangzhou, CN.

 Email: market@aipu-elec.com
 Tel: 86-20-84206763
 Fax: 86-20-84206762
 HOTLINE: 400-811-8032
 Website: http://aipulnion-power.com/

 Guangzhou Aipu Electron Technology Co., Ltd reserves the copyright and right of final interpretation.
 Revision: A/4
 Date: 2022-12-07
 Page 2 of 6

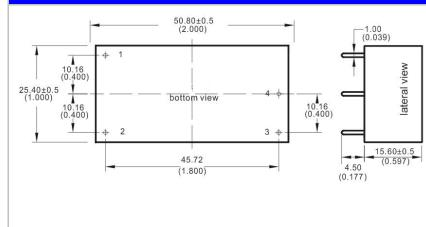


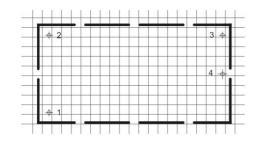
AC/DC Converter FA3-300SXXY2N3(-T)(-TS)



ls	olation Voltage	Input-Output, Test 1min, leakage current≤5Ma	3600	-	-	VAC	
Insulation Resistance		Input-Output@ DC500V	100			MΩ	
Safety Standard Vibration		-	EN62368, IEC62368				
		-	10-55Hz,10G,30Min,alongX,Y,Z				
Safety Class		-	CLASS II				
Clas	s of Case Material	-	-				
	MTBF	-	MIL-HDBK-217F@25℃>300,000H				
C	Cooling Method	-	Free air convention				
EMC CI	haracteristics						
	Total Item	Sub Item	Test Standard	Class			
	EMI	CE	CISPR22/EN55032	CLASS B (see recommended circuit Photo 2)			
		RE	CISPR22/EN55032	CLASS B (see recommended circuit Phot 2)			
		RS	IEC/EN61000-4-3	10V/m Perf.Criteria B (see recommende circuit Photo 2)			
EMC		CS	IEC/EN61000-4-6	3Vr.m.s Perf.Criteria B (see recommende circuit Photo 2)			
EIVIC		ESD	IEC/EN61000-4-2	Contact ±6KV / Air ±8KV Perf.Criteria B			
	EMS	Surge	IEC/EN61000-4-5	±2KV Perf.Criteria B (see recommended circuit Photo 2))	
		EFT	IEC/EN61000-4-4	±2KV	Perf.Criteria B		
		Voltage dips, short interruptions and voltage variations immunity	IEC/EN61000-4-11	0%~70%	Perf.Criteria B		

Y2 Dimension





Unit:mm Printed board vertical view Grid:2.54(0.1inch) General tolerance:±0.25mm Pin tolerance:±0.10mm

 Guangzhou Aipu Electron Technology Co., Ltd
 Add: Building 4, HEDY Park, No.63, Punan Road, Huangpu Dist, Guangzhou, CN.

 Email: market@aipu-elec.com
 Tel: 86-20-84206763
 Fax: 86-20-84206762
 HOTLINE: 400-811-8032
 Website: http://aipulnion-power.com/

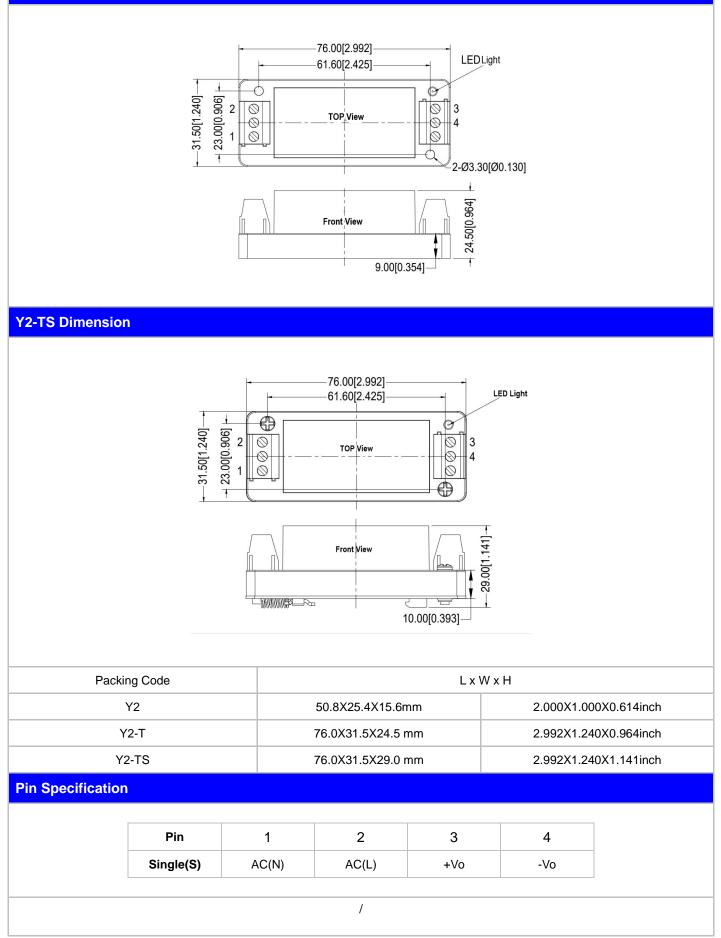
 Guangzhou Aipu Electron Technology Co., Ltd reserves the copyright and right of final interpretation.
 Revision: A/4
 Date: 2022-12-07
 Page 3 of 6

AIPULNION[®]

AC/DC Converter FA3-300SXXY2N3(-T)(-TS)



Y2-T Dimension



 Guangzhou Aipu Electron Technology Co., Ltd
 Add: Building 4, HEDY Park, No.63, Punan Road, Huangpu Dist, Guangzhou, CN.

 Email: market@aipu-elec.com
 Tel: 86-20-84206763
 Fax: 86-20-84206762
 HOTLINE: 400-811-8032
 Website: http://aipulnion-power.com/

 Guangzhou Aipu Electron Technology Co., Ltd reserves the copyright and right of final interpretation.
 Revision: A/4
 Date: 2022-12-07
 Page 4 of 6

AIPULNION[®]

AC/DC Converter FA3-300SXXY2N3(-T)(-TS)

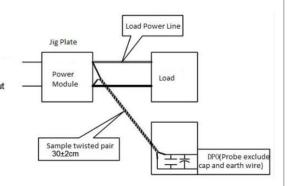
CE Rohs

Ripple& Noise Test: (Twisted Pair Method 20MHZ bandwidth)

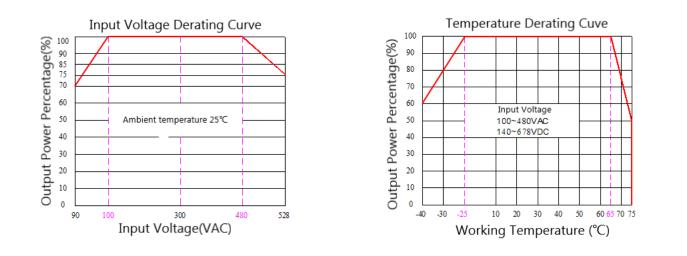
Test Method:

(1) 12# twisted pair to connect, Oscilloscope bandwidth set as 20MHz,
 100M bandwidth probe, terminated with 0.1uF polypropylene capacitor and
 10uF high frequency low resistance electrolytic capacitor in parallel,
 oscilloscope set as Sample pattern.

(2) Input terminal connect to power supply, output terminal connect to electronic load through jig plate, Use 30cm±2 cm sampling line, Power line selected from corresponding diameter wire with insulation according to the flow of output current.



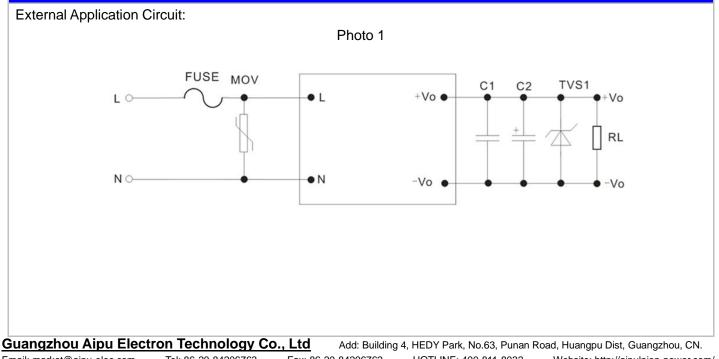
Product Characteristic Curve



Note 1: Input Voltage should be derated based on Input voltage derating curve when it is 90~100VAC/480~528VAC/ 100~140VDC/678~745VDC.

Note 2: Our product is suitable to use under natural air cooling environment, if use it under closed condition, please contact with us.

Typical EMC Application Circuit



Email: market@aipu-elec.com Tel: 86-20-84206763 Fax: 86-20-84206762 HOTLINE: 400-811-8032 Website: http://aipulnion-power.com/ Guangzhou Aipu Electron Technology Co., Ltd reserves the copyright and right of final interpretation. Revision: A/4 Date: 2022-12-07 Page 5 of 6

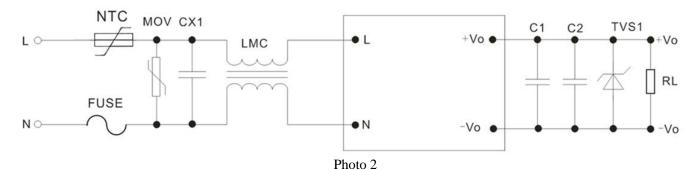


AC/DC Converter FA3-300SXXY2N3(-T)(-TS)



			1	r	
Item	FUSE(necessary)	MOV	C1	C2	TVS tube
FA3-300S05Y2N3	1A/250V	10D951K		47uF/16V(necessary)	SMBJ7.0A
FA3-300S12Y2N3			0.1uF/50V	47uF/16V	SMBJ20A
FA3-300S15Y2N3				47uF/16V	SMBJ20A
FA3-300S24Y2N3				47uF/35V	SMBJ30A

EMC Application Circuit:



Note:

- 1) FUSE, recommended 2A~250Vac slow fusing, block shape;
- 2) MOV is piezorestitor, recommend 10D951K;
- 3) NTC is thermistor, recommend 10D-11, to protect post-circuit when lighting surging.
- 4) LMC is common mode inductor, recommend 30mH;
- 5) CX1 is X capacitor, recommend 0.22uF/275Vac;
- 6) C1 to choose high frequency low resistance electrolytic capacitors, capacitance lower than capacitive load, withstand voltage is 1.5 times above output voltage.
- 7) C2 choose 0.1uF ceramic chip capacitor, withstand voltage is 1.5 times above output voltage;

TVS1 is TVS tube, 5V output:SMBJ7.0A, 9V output:SMBJ12.0A, 12V output: SMBJ20A, 15V output: SMBJ20.0A, 24V output: SMBJ64A.

Note:

1. The product should be used within the specification range, or it will cause permanent damage to it;

2. The input terminal should connect to fuse;

3. If the product is worked under the minimum requested load, the product performance cannot be guaranteed to comply with all parameters in the datasheet;

4. If the product is not operated within the required load range, the product performance cannot be guaranteed to comply with all parameters in the datasheet;

5. Unless otherwise specified, parameters in this datasheet were measured under the conditions of **Ta=25**°C, **humidity<75%** with nominal input voltage and rated output load(pure resistance load);

6. All index testing methods in this datasheet are based on our Company's corporate standards;

7. The performance indexes of the product models listed in this manual are as above, but some indexes of non-standard model

products will exceed the above-mentioned requirements, please directly contact our technician for specific information;

8. We can provide product customization service,

9. Specifications are subject to change without prior notice, please follow up with our website for newest manual.

 Guangzhou Aipu Electron Technology Co., Ltd
 Add: Building 4, HEDY Park, No.63, Punan Road, Huangpu Dist, Guangzhou, CN.

 Email: market@aipu-elec.com
 Tel: 86-20-84206763
 Fax: 86-20-84206762
 HOTLINE: 400-811-8032
 Website: http://aipulnion-power.com/

 Guangzhou Aipu Electron Technology Co., Ltd reserves the copyright and right of final interpretation.
 Revision: A/4
 Date: 2022-12-07
 Page 6 of 6